

Erasmus+

How to prepare your Erasmus Mundus Design Measures (EMDM) proposal

European Education and Culture Executive Agency

How to apply

Where?

✓ Applications must be submitted through the <u>European Commission's Funding</u>
 <u>& Tender Opportunities Portal</u> (F&TP) using the <u>Portal Submission System</u>

Who?

✓ Proposals must be created and submitted by a contact person of the Applicant institution

When?

✓ Deadline: 16 February 2023 – 17:00 Brussels time





Applicants are highly recommended to submit proposals as early as possible and at least 48 hours prior to the call deadline

Preliminary steps

- Consult the presentation <u>How to find and apply for funding opportunities</u>
- Get more guidance on how the Funding and Tender Opportunities portal works on the <u>F&TP online manual</u> and the <u>Proposal Submission Service</u> <u>User Manual</u>
- Read carefully the information on the <u>Roles and access rights</u> and decide the persons who will manage the application

Get prepared

- Read carefully all the call documents
 - <u>Erasmus+ Programme Guide</u>, and proposal templates that can be found in the F&TP under the respective <u>Topic conditions and documents</u>. Don't forget to consult the <u>Topic related FAQ</u>
- Plan your project and define your work plan
 Technical description, work package and deliverables
- Create an EU Login account
 To be able to submit a proposal, you must register on the Portal for an EU Login account
- Make sure your organisation has a valid Participant Identification Code (PIC). If not, get one!
 - Participant Register

Application requirements

Check the compliance of the proposal with the criteria set in the Erasmus+ Programme Guide Part B (Erasmus Mundus Lot 2 – Design Measures) and Part C – Information for applicants

- Admissibility criteria
 - ✓ Submit the application electronically via the F&TP Electronic Submission System
 - ✓ Use the forms provided in the Submission System
 - ✓ Submit a complete application containing all parts and mandatory annexes
 - ✓ Respect the page limit for Part B of the application form (40 pages)
 - ✓ Respect the deadline

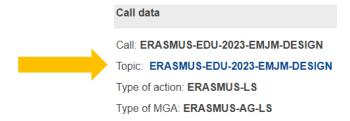
Application requirements (cont.)

The Check the compliance of the proposal with the criteria of the Erasmus+ Programme Guide:

- Eligibility criteria
 - ✓ Applicants must be an eligible HEI, established in an EU Member State or third country associated to the Programme or in an eligible third country not associated to the Programme. (consult the <u>Erasmus+ Programme Guide</u> for any restrictions)
 - ✓ HEIs established in an EU Member State or third country associated to the Programme must hold a valid Erasmus Charter for Higher Education (ECHE).
 - ✓ Project duration: 15 months
 - ✓ Applications must be submitted by 16 February 2023 at 17:00 Brussels time
- Exclusion and Selection criteria
 - ✓ See Part C of the Erasmus+ Programme Guide

Get started

- Log into the Funding and Tender Portal and select your topic.
- Make sure you are in the correct Call for proposals and Type of action.



Please select the type of your submission:

Access the electronic submission system:

ERASMUS Lump Sum Grants [ERASMUS-LS], ERASMUS Lump Sum Grant [ERASMUS-AG-LS]

Start submission

✓ You will need to use the online forms and templates available in the Submission System.

Get started (cont.)

In the step 'Create proposal' identify the applicant organisation PIC:



- Select your role. At least one Main contact must be provided (refer to the Portal section Roles and access rights for more information).
- Indicate the proposal acronym and enter a short summary. These will be displayed in the "General Information" section of the Application Form Part A, where it can still be changed.
- It is not possible to add partners nor associated partners → mono-beneficiary Grant Agreement (the applicant is the only beneficiary).
 - Other participating organisations are to be described in Part B and C of the application form
- A progress bar on the top of the page indicates the proposal completion progress.



Application package

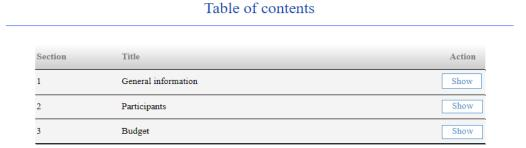
The application form is structured in 3 sections:

- Part A Administrative forms
 - General information about the project, data on the applicant organisation and contact persons, declarations
- Part B Technical description
 Contains the narrative part of the project, the work package and the deliverables
- Part C Administrative forms
 Specificities about the EMDM (nr. of ECTS, type of degrees to be awarded, participating organisations)
- Complete Part A & C directly on the Portal
- Prepare Part B in advance using the template available in the Submission System and upload it in the portal

Part A – Administrative forms

Use the icon





Some data fields in the administrative forms are pre-filled based on the steps in the submission wizard.

- ✓ Section 1 General information about the project:
 - Enter information related to the title and language of the proposal
 - Project duration → encode 15 months
 - Enter free keywords that are relevant to the scope of the proposal
 - Don't forget to include the project scientific areas



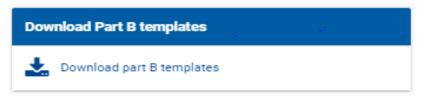
Part A – Administrative forms (cont.)

- ✓ Section 1 General information about the project (cont.):
 - If pertinent, indicate the relevance of the proposal to the Priorities of the European Commission
 - Flag if the proposal has been submitted under another call in the past 2 years. If so, indicate the proposal reference or contract number
 - Tick the relevant boxes under "Declarations"
- ✓ Section 2 Participants: provide information about the applicant organisation, the department(s) involved and contact persons
- ✓ Section 3 Budget: encode the fixed lump sum contribution of 55.000 EUR
 3 Budget

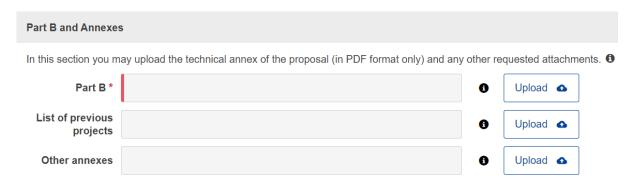
No	Name of Beneficiary	Country	Requested grant amount
1	Applicant organisation		55 000
	Total		55 000.00

Part B – Technical description

- Part B is the only mandatory annex:
 - ✓ Part B must be prepared in advance using the template downloaded from the system



✓ It's not required to add any additional annexes



Part B – Technical description (cont.)

- **Sections 1-3** For the following sections, please read the instructions carefully:
 - ✓ Section 1.2 Needs analysis and specific objectives it is not necessary to describe a sound needs analysis nor to define indicators for measuring achievement. However, please address the specific award criteria as set out in the Erasmus+ Programme Guide, and the sub-criteria under "Relevance"
 - ✓ Section 2.1.2 Project management, quality assurance and monitoring and evaluation strategy it is not necessary to describe evaluation methods and indicators to monitor the outreach and coverage. However, please address the specific conditions set out in the Programme Guide and the sub-criteria under "Quality of the project design and implementation"
 - ✓ **Section 2.1.3** Project teams, staff and experts it is not necessary to provide the CVs
 - ✓ Section 2.1.4 Cost effectiveness and financial management not applicable for EMDM projects
 - ✓ **Section 2.1.5** Risk management it is <u>not necessary to present critical risks and risk management strategy</u> for EMDM projects
 - ✓ Section 2.2.2 Consortium management and decision-making mechanisms not applicable for EMDM projects

Part B – Technical description (cont.)

- Section 4 description of the work plan and of the project activities
 - ✓ Use one single work package to describe the planned activities ex. WP1 "project acronym"
 - ✓ Show who is participating in each task; include the participating organisations.
 - ✓ For EMDM it is <u>not necessary to include milestones</u>. The section on milestones can be left empty
 - ✓ To define the main deliverables use the list of EMDM expected outcomes/joint mechanisms that is listed in the Erasmus+ Programme Guide
 - ✓ When completing the Timetable keep in mind that the duration of an EMDM project is 15 months.
 - Section 5 not applicable for EMDM projects
 - Section 6 please reply Yes or No concerning the Declarations on double funding

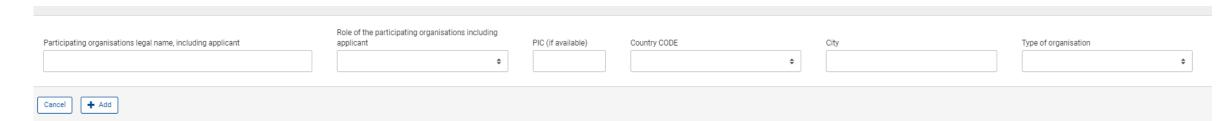
Part C – Administrative forms



✓ On the top of the page expand the table in order to select the type of organisation.

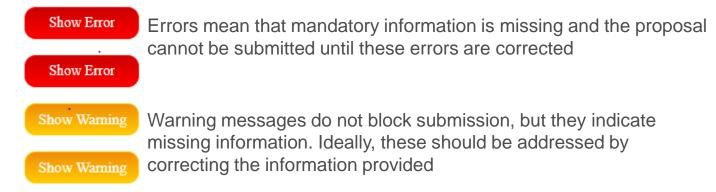


- ✓ Nr of ECTS of the new master: choose 1 single option
- ✓ Type of degree intended to be awarded: choose 1 single option
- ✓ Include the participating organisations that will contribute to the design of the Master programme (Add as many as necessary)



Validate & submit your proposal

- Edit your draft proposal as many times as you need to complete/correct information.
- Run a validation of your draft proposal to make sure it meets the requirements and that no information is missing
- Errors and warnings will be listed at the end of the form.



- After submission, you can still edit and update the proposal at any time <u>before the deadline</u>.
 However, if you change the content you will need to re-submit for the changes to be reflected.
- For more information consult the <u>Proposal Submission User Manual</u>.

General advice

- When writing your proposal make sure it is:
 - ✓ <u>Clear</u>: reply to all mandatory questions paying attention to the specific context refer to the EMDM award criteria in the Erasmus+ Programme Guide
 - ✓ <u>Complete</u>: ensure (twice!) you have followed all the instructions and that no information or mandatory annexes are missing; make sure that the proposal fulfils all the mandatory requirements
 - ✓ Coherent: avoid contradictions, avoid "patchwork"
 - ✓ <u>Simple</u> & <u>concrete</u>: use easy read language, keep sentences simple, justify your statements
 - ✓ Explicit: do not take anything for granted; do not assume experts will always immediately understand; avoid abbreviations or explain them
 - ✓ <u>Rigorous</u>: the application is the basis on which your project will be implemented
 - ✓ Focused: stick to what is asked. Respect the page limit for Part B (40 pages).

Don't forget: submit your application well in advance of the deadline!

Other information sources

- ✓ Erasmus Mundus, analysis of the results of the first 2021-2027 call (joint masters and design measures)
- ✓ Statistical factsheets on the achievements of the Erasmus Mundus Joint Master Degrees (2014-2020)
- ✓ Erasmus+ Factsheets
- ✓ Report 'Implementing Joint Degrees in the Erasmus Mundus action of the Erasmus+ programme'
- ✓ <u>Erasmus Mundus Catalogue (europa.eu)</u>
- ✓ EMJMD Cluster meeting 2018: European Approach for Quality Assurance of Joint Programmes and Follow-up event 2019 "Implementing the European Approach for Quality Assurance for EMJMDs
- ✓ Erasmus Mundus Joint Master Degrees The story so far
- ✓ Sustainability of Erasmus Mundus Master Courses Best practice guide
- ✓ Erasmus+ Project result platform



Contact us at: EACEA-EPLUS-ERASMUS-MUNDUS@ec.europa.eu

F&TP Service Desk:



EC-FUNDING-TENDER-SERVICE-DESK@ec.europa.eu



+32 2 29 92222



© European Union 2021

Unless otherwise noted the reuse of this presentation is authorised under the <u>CC BY 4.0</u> license. For any use or reproduction of elements that are not owned by the EU, permission may need to be sought directly from the respective right holders.

Slide 1 Image, source: © European Union, 2021 (CC BY-NC-ND 4.0) — iStockphoto.com; Slide 2-3-4-5-6-10-13-16-17-18 Pictograms, source: Flaticon.com; & Slide 18 Image, source: Designed by macrovector / Freepik.